
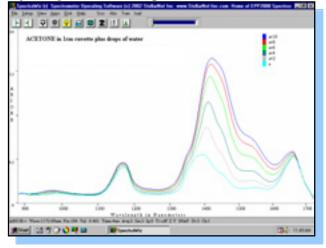
## www.StellarNet-Inc.com Analytical Instrumentation Surf the New Wave in Portable Fiber Optic Spectrometry

DWARF-SIMT NIR Spectrometers for Portable & OEM Applications

StellarNet's newest NIR spectrometer, the **DWARF-Star**, is small, robust, and equipped with high performance InGaAs detector array for the 900-1700nm wavelength range and achieves resolving resolutions to 1.25nm. The DWARF-Star features no moving parts and is packaged in a small rugged metal enclosure (5"x3"x2") for portable, process, and OEM applications. Advancements in electronic and optical design have allowed for size reduction never before achieved in a NIR spectrometer. The InGaAs detector is a Sensors Unlimited linear photo diode array with 512 pixels (1024 optional) 25µm by 500µm tall to provide maximum sensitivity. The detector has an integrated thermo electric cooler (TEC) maintained at -10 °C, stabilized within +/-0.1 °C. The NIR spectrometers accept a single



strand SMA-905 terminated, low OH, fiber optic cable as input. Several models provide a variety of operational ranges and resolutions suitable for both spectroscopy and optical spectrum



analysis. Each DWARF-Star includes free SpectraWiz® Software and a developer's toolbox of source codes, customizable demo programs, and full spectroscopy applications in LabVIEW, Visual Basic, Delphi Pascal, and MS Visual C. High speed spectral data acquisition with advanced features, such as time series analysis and episodic data capture with rapid sample logging are standard features. Post processing techniques such as baseline correction, data smoothing, and spectral derivatives are included. Additionally, add-on chemometrics available packages are for complete multivariate calibration, analysis, and runtime with the DWARF-Star.

Specifications DWARF-Star NIR Spectrometer							
Dynamic range:	4000:1 with 5 decades	Dimensions:	5"x3"x2"				
Resolving resolution:	2.5nm with 25µm slit	TEC Power	1.5 Amps @ 5 VDC				
InGaAs PDA Detector:	512 or 1024 pixels	Interface:	USB-2				
Detector range:	900-1700nm	Data transfer speed:	40x faster than USB-1				
Pixel size:	25um x 500um	Detector Integration:	1 millisecond to 30 secs				
Pixel well depth:	130 x10 <sup>8</sup> electrons	Slit size options:	25um				
Selectable well control:	130 x10 <sup>8</sup> or 5 x10 <sup>6</sup> el.	Operating systems:	XP/Vista/ Win 7				
Signal to noise:	4000:1 with TEC cooling	Digitizer:	16 bit @ 2.5 MHz rate				

#### **DWARF-Star InGaAs NIR Spectrometers for Portable and OEM Applications**

The StellarNet DWARF-Star fiber optic spectrometers are available in several models to provide optimal ranges and resolutions for various NIR applications in the 900-1700nm range. The standard detector is a 512 element photo diode array with 25 x  $500\mu$ m tall pixels and has zero defects.

The units interface to a PC via USB-2 and can be operated simultaneously with StellarNet UV-VIS spectrometers to provide a Dual-Detector Super-Range (Dual-DSR) spectroscopy system. StellarNet also offers light sources, probes, and sampling accessories to facilitate virtually any NIR application. The miniature DWARF-Star NIR spectrometer is

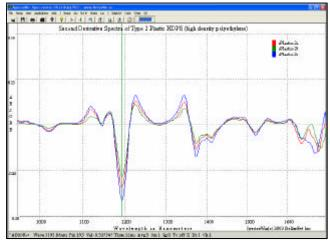


ideal for process analytical technology for industries such as food and drug, chemical, oil and gas, and plastics. The DWARF-Star's miniature size, low cost, and rugged design also make it ideal for the field, enabling on-site product analysis and quality control never before attainable.

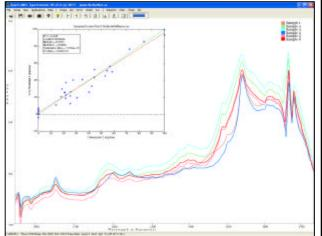
Standard Models							
InGaAs Model	Number of Elements	Spectrometer Range (nm)	Grating (g/mm)	Grating Range (nm)	Dispersion (nm/pixel)	Estimated Resolving Resolution	
NIR	512	900-1700	250	800nm	1.25	2.50nm	
NIRb	512	1000-1700	300	650nm	1.00	2.00nm	
NIR2	512	1250-1575	600	325nm	0.50	1.00nm	
NIR2b	512	1150-1475	600	325nm	0.50	1.00nm	
NIR	1024	1000-1700	600	700nm	0.62	1.25nm	

### DWARF-Sixr Standard Models

The optical resolution is based on the grating range obtained by the StellarNet spectrograph and a 512 pixel detector to yield the dispersion. A  $25\mu$ m slit will image onto one  $25\mu$ m pitch pixel, and possibly 2, therefore our estimate of resolving resolution uses a factor of 2 times the dispersion. Actual resolutions may vary from the estimates shown. Multiply x2 for FWHM.







SpectraWiz software interface displaying raw NIR reflectance spectra of dietary supplement powders with inset multivariate calibration model



# Your contact

#### D-A-CH

Laser 2000 GmbH 82234 Wessling Phone +49 8153 405-0 E-Mail info@laser2000.de www.laser2000.de

#### **FRANCE – Photonic**

Laser 2000 SAS 33600 Pessac Phone +33 5 57 10 92 80 E-Mail info@laser2000.fr www.laser2000.fr

#### **IBERIA**

Laser 2000 SAS 28034 Madrid Phone +34 650 529 806 E-Mail info@laser2000.es www.laser2000.es

#### NORDICS

Laser 2000 GmbH 112 51 Stockholm Phone +46 8 555 36 235 E-Mail info@laser2000.se www.laser2000.se

#### FRANCE – Telecom

Laser 2000 SAS 78860 Saint-Nom la Bretèche Phone +33 1 30 80 00 60 E-Mail info@laser2000.fr www.laser2000.fr

